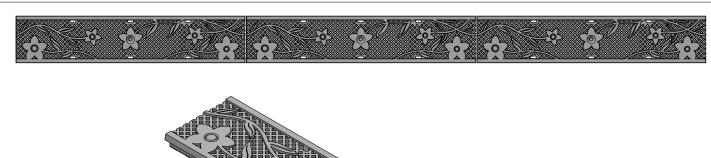
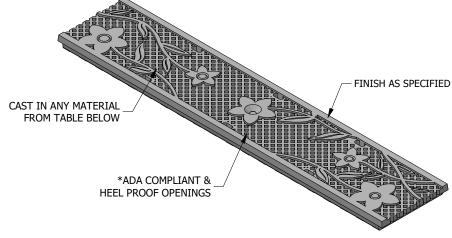
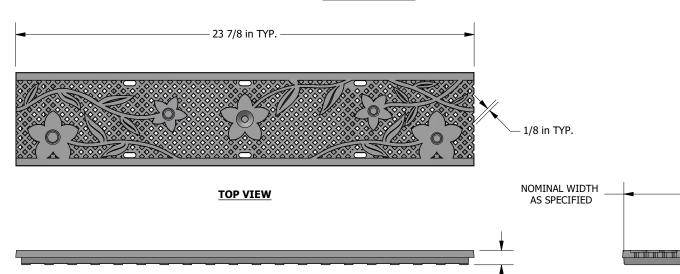
JASMINE COLLECTION





ISOMETRIC VIEW



SELECT MATERIAL & FINISH										
х	MATERIAL	UNCOATED (NATURAL FINISH)	BLACK POWDER COATED	GALVANIZED	POLISHED	BRUSHED	SANDBLASTED			
	DUCTILE IRON				N/A	N/A	N/A			
	CARBON STEEL				N/A	N/A	N/A			
	STAINLESS		N/A	N/A						
	ALUMINUM		N/A	N/A						
	BRONZE		N/A	N/A						
	BRASS		N/A	N/A						
	POLYMER		N/A	N/A	N/A	N/A	N/A			
MATERIAL		AS SPECIFIED	AS SPECIFIED			STANDARD TOLERANCES 0 = +/-0.25				
FIN	IISH	AS SPECIFIED				0.0 = +/-0.				

DIN CLASS C (OTHERS AVAILABLE PER REQUEST)

LOCKING

LOAD RATING

ADA / HEEL GUARD

CLIPLOCKS

YES

SIDE VIEW

VARIES PER WIDTH

0.00 = +/-0.13DRAWN BY: LRC

	5 In	
	8 in	
	10 in	
	12 in	
	18 in	
	24 in	

SELECT NOMINAL WIDTH

END VIEW

*ADA COMPLIANCE DEPENDS ON DIRECTION OF TRAVEL OPEN AREA: 4.95 SQ IN / LF

WEIGHT: VARIES



296 Industrial Blvd N. Dallas, GA 30132 PH: 770-505-6575 www.trenchdrain.net